W510 Series

W511 Series

W520 Series

W521 Series

W530 Series



ROOF

W841 Series

W842 Series

W850 Series

W855 Series

0

G217

G218

G219

G2191

G220

G221

G222

WING

G321L, R

G32112L, R

G326

G3261

600

G327

G335

SUPPORT

SYSTEMS

GTR

G904 Series

ANGLE

FITTINGS

G301

G302

G303 Series

G304

G3051

G306 Series

G3071

G308

G310

Series

GT623 Series

GT625 Series

FLAT PLATE

G201 Series

G203 Series

G205

G607

G608 Series

GTB608 Series

G609 Series

G610

G611

G6111

G613

CLEVIS

FITTINGS

G622 Series

G623

G624

G625

W100 Series

W110 Series



W140 Series



















W116 Series

W117 Series

W121-W127

W250 Series

W255 Series

W260 Series

W261 Series





SWIVEL RING

AND BAND

W300 and W302

W303 Series

W310 Series

W320 Series

W325 Series

W340 Series

STANDS, WALI

BRACKETS AND

SUPPORTS

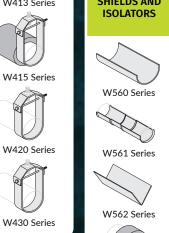


CLEVIS

HANGERS

W400 Series










RISER



97

W601 Series

W610 Series

W620 Series

W621 Series

W622 Series

W623 Series

W630 Series

W640 Series









W840 Series

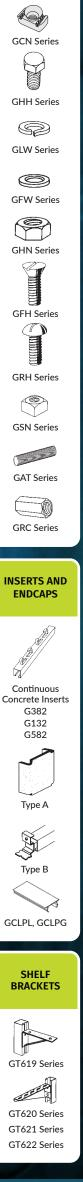




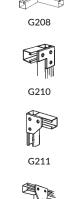














G214





G313

G314

G315, G3151

G317 Series

G319 Series

G320 Series

G3200 Series

G322

G323 Series

G323 Series

BRACKETS AND





G408 Series

G410 Series







CLAMPS

G402 Series



































W505 Series





W600 Series



W660 Series







W728 Series

000

W736 Series

W737 Series



W761 Series

W765 Series

W780 Series

































0

GT612 Series

GM610 Series





